HLDA9 ANTIBODY VALIDATION FILE

ANTIBODY INFORMATION

Antibody Name: 1F82E1

Specificity: Human CD38

Antibody species: Mouse

Ig Isotype: IgG

Immunogen: Membrane extracts from murine transfected fibroblasts (3T3) expressing human CD38 in the plasma membrane + recombinant human CD38 ectodomain expressed in F.coli.

Epitope recognized: ND

Submitter: Prof Marco Colombatti. Università degli Studi di Verona. Verona

INFORMATION FOR CONFIRMATION OF SPECIFICITY:

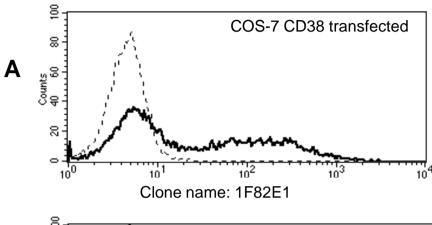
Expression on transfected COS: positive. (Fig. 1A)

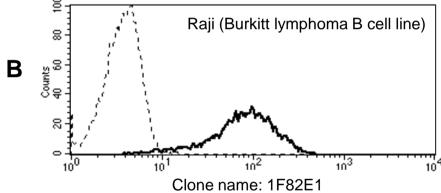
Expression on the cell- surface of cell line: positive with Burkitt lymphoma B cell lines Raji. (Fig. 1B)

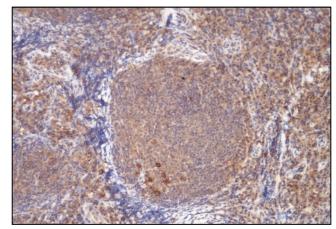
Expression in paraffin human reactive tonsil. (Fig. 1C)

Figure 1:

C







Reactivity of CD38 with cell lines

| | Cell lines | CD38 |
|-------------------------------|---------------|------|
| Burkitt lymphoma B cell lines | Raji | ++++ |
| T cell leukemia | Jurkat | ++ |
| NK cell leukemia | YT | ++ |
| Myeloid leukemia | HL-60 | - |

Reactivity of CD38 with PBL

| Lymphocytes | - |
|--------------|---|
| Granulocytes | ı |
| Monocytes | - |

Clone name: 1F82E1

INFORMATION PROVIDED BY SUBMITTER

Publications: No

Patents: No

Licensed to a company and which one: No

Was it evaluated in a previous workshop? No